Self Organizing Networks WLAN IEEE 802.11

Max Riegel

Lectures overview

June 25th

- Wi-Fi deployments
- Standardization environment
- Wi-Fi system architecture
- Wi-Fi security

July 2nd

- Medium access functions
- MAC layer management frame formats
- Quality of Service

July 9th

- Wi-Fi roaming and Hotspot 2.0
- WLAN management
- Spectrum and wireless channel characteristics

July 16th

- Wi-Fi radio for 2.4 GHz and 5 GHz bands
- WiGig extension for 60 GHz bands
- HaLow extension for below 1GHz bands

WLAN IEEE 802.11

About my person



Max Riegel

<maximilian.riegel@nokia.com> Dipl.-Ing. (TU) Nokia Bell Labs - IEEE Standardization

- Job positions
 - prior to 1998
 - Various positions regarding HW and SW development at PKI and TPS
 - 1998 2007
 - Responsible for IETF and IEEE Standardization at Siemens Communications
 - since 2007
 - Responsible for IEEE related standardization at NSN/Nokia Networks/Nokia Bell Labs
- Involvement in IEEE 802.11 Standardization since 2000
- Currently voting member of IEEE 802.1 and IEEE 802.11
- · Engagement in Wi-Fi Alliance and Wireless Broadband Alliance
- Chaired IEEE 802.1CF project of OmniRAN Task Group

TABLE OF CONTENT

Topics covered in lecture of June 25th

- Introduction
- WLAN deployments
 - Networking aspects
 - IEEE 802.1CF Architecture
 - WLAN for access to Internet
 - Q&A
- Standardization environment
 - IEEE 802.11 Standardization
 - Standards reference
 - Wi-Fi Alliance certification
- WLAN System architecture
 - WLAN Configurations
 - Protocol architecture
 - Q&A

=== short break ===

- Security
 - List of topics on next slide
 - -Q&A

Topics covered in IEEE 802.11 security section

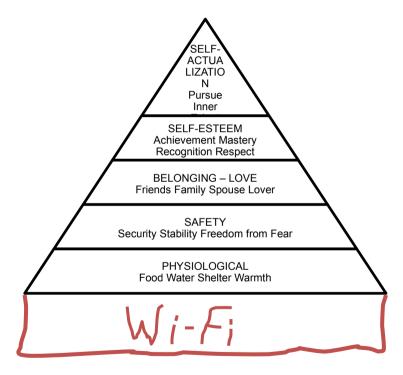
- IEEE 802.11 Security
 - Security evolution
 - Robust security network
 - Configuration
 - PSK/SAE Authentication
 - IEEE 802.1X Authentication
 - Key management
 - Data protection
 - Summary
 - Protected management frames,
 - Fast transition



WLAN IEEE 802.11

Self Organizing Networks SS2020 (WLAN)

Consumer expectations on Wi-Fi (aka 'WLAN' in Europe)



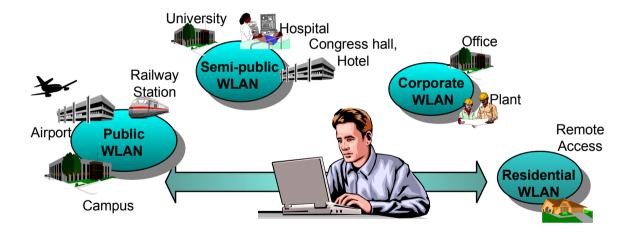
The hierarchy of human needs

- Wi-Fi is becoming considered a basic need like food, water, shelter and warmth
 - In a couple of years all households will have Wi-Fi
- Free-of-charge Wi-Fi access is expected in public venues, hotels, coffee shops, shopping malls, airports, stations, trains, busses,...
 - Charged access may still be accepted for premium locations or premium services
- Quality of 'free-of-charge' Wi-Fi access is becoming a differentiator for selecting goods and services
 - e.g. customers will avoid to stay in hotels with bad 'free' Wi-Fi

WLAN IEEE 802.11 WLAN DEPLOYMENTS

The ubiquitous WLAN

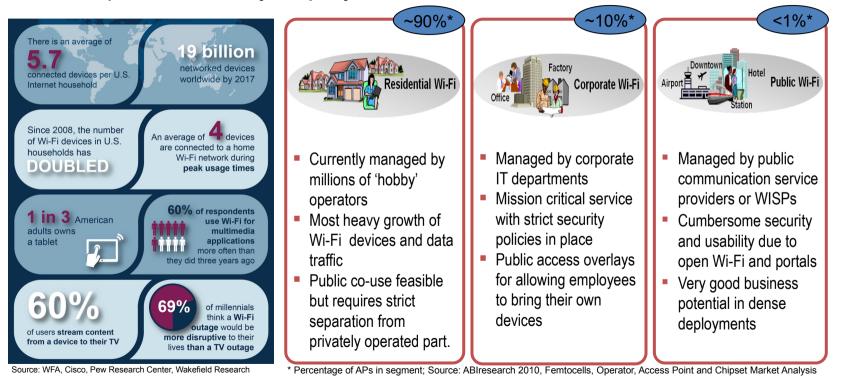
- Today everybody requires access to the Internet everywhere.
- Wi-Fi is more than just cable replacement, it provides hassle-free broadband Internet access everywhere.




- Coverage in 'hot-spots' is mostly sufficient.
- Wi-Fi meets the expectations for easiness, cost and bandwidth.

Diversity of Wi-Fi terminals and access infrastructure

Wi-Fi is predominantly deployed in homes and indoors





Self Organizing Networks SS2020 (WLAN)

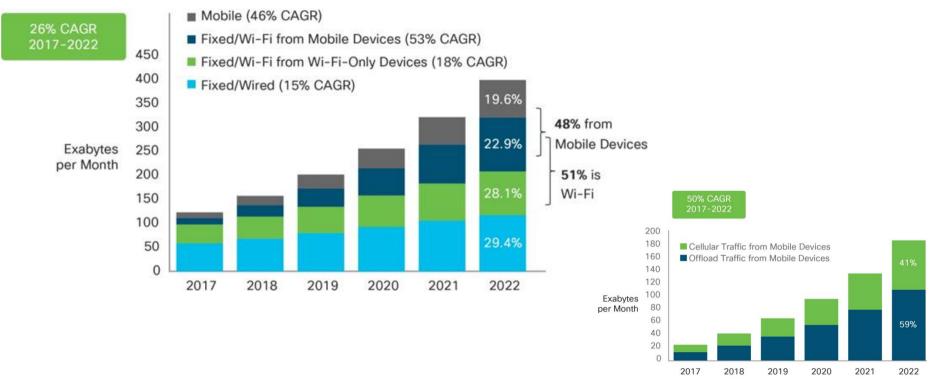
©Max Riegel, 2020

Ē

J D

Wi-Fi is the dominant interface for Internet traffic

... and is serving more data to mobiles than cellular



https://www.cisco.com/c/en/us/solutions/collateral/service-provider/visual-networking-index-vni/white-paper-c11-738429.html

Segmenting the Wi-Fi device ecosystem

Source: ABI research 'Wireless Connectivity ICs' 2018

- Cellular (1474)
 - Smartphones
 - Feature Phones
- PCs (313)
 - Desktop PCs
 - **Compute Sticks**
 - Traditional Notebooks
 - Ultrabooks
 - Chromebooks
 - PC Accessories
 - Printers

- Networking (235)
 - Consumer APs
 - Consumer External Adapters
 - Enterprise APs
 - Carrier Wi-Fi APs
 - **Mobile Hotspot Routers**
 - Residential Wi-Fi Mesh Systems
- Portable Consumer (214)
 - Media Tablets
 - White Box Tablets
 - Handheld Gaming
 - Portable Media Players
 - **Digital Cameras**/ Camcorders
 - eBook Readers

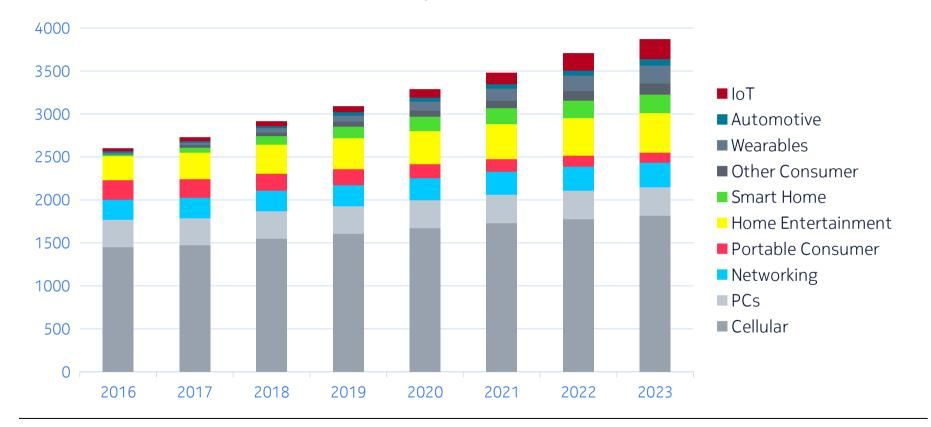
- Home Entertainment (313)
 - Flat Panel TVs
 - DVD/Blu-Ray Players
 - UHD Blu-Ray Players
 - Set-Top Boxes
 - Media Streaming Adapters
 - OFM Remote Controls
 - Gaming Consoles
 - Speakers
 - **Digital Photo Frames**
- Other Consumer (25)
 - Consumer Robotics
 - Other Consumer Electronics Devices
- Smart Home (59)
 - Home Automation Control
 - Home Automation Devices
 - Residential Smart Lighting
- Smart Appliances
- Voice-Control Front Ends

- Wearables (33)
 - Smartwatches
- Smart Glasses
- Sports, Fitness, and Wellness Trackers
- Virtual Reality
- Wearable Cameras
- Wearable Scanners
- Automotive (19)
 - In-Car Infotainment
- IoT (43)
 - Smart Cities
 - Healthcare
 - Energy Management
 - Asset Management
 - Video Surveillance
 - Location/Tracking
 - Monitoring/Status
 - Other Value-Added Applications

(Figures) reflect millions shipped Wi-Fi connectivity ICs in 2017

Yearly Wi-Fi device shipments

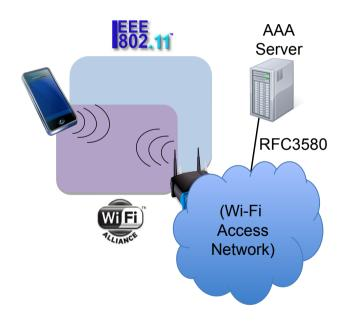
Source: ABI research 'Wireless Connectivity ICs' 2018



WLAN Deployments **NETWORKING ASPECTS**

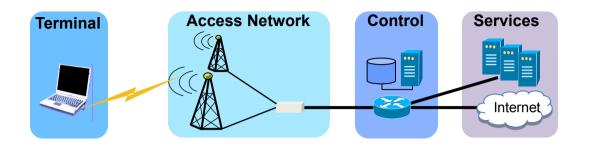
Specification of the Wi-Fi access network

Certified Air Interface, but hardly any standards for network compliance



- The air interface is specified by IEEE 802.11 standards
- Wi-Fi Alliance ensures compliance on the air interface by certification
- IETF RFC3580 (IEEE 802.1X RADIUS usage Guidelines) defines the interface between the WLAN Access Point and the AAA server.
- There is no normative architecture specification for the WLAN access network
 - But IEEE 802.1CF provides a good description.

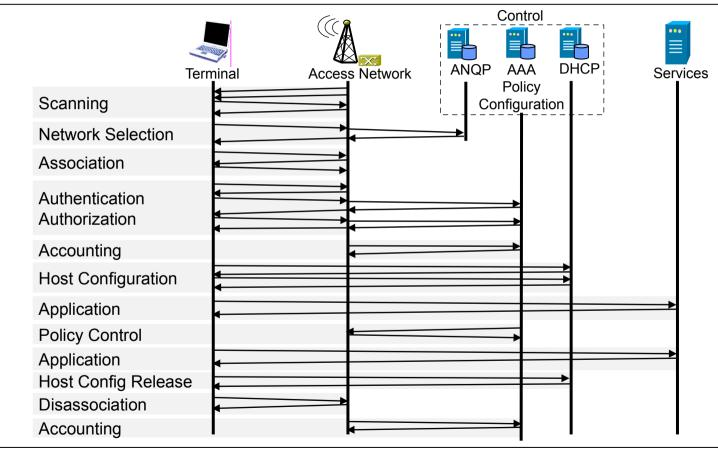
Wireless communication network structure



Communication networks supporting dynamic attachment of terminals are usually structured into

- Terminal
 - Communication endpoint towards the consumer and subscriber of communication services
- Access Network
 - Distributed infrastructure for aggregation of multiple network access interfaces into a common interface
- · Control and IP connectivity
 - Infrastructure for control and management of network access and end-to-end IP connectivity
- Services
 - Infrastructure for providing services over IP connectivity

Access network control plane functions



Functional decomposition of wireless network access

Access Network

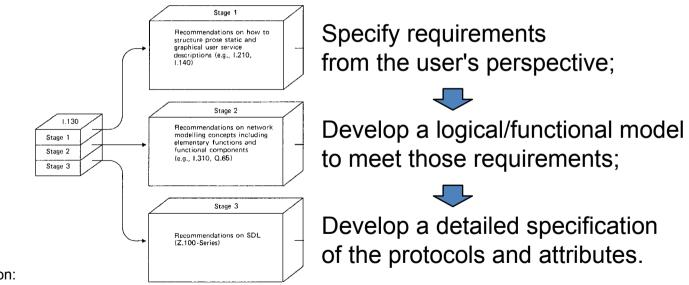
- Network advertisement
- Pre-association signaling
- Authentication, authorization and accounting client
- L2 session establishment
 - w/ QoS and Policy Enforcement
- L2 mobility management inside access networks
- Traffic forwarding to core based on L2
 addresses

Control and IP connectivity

- Subscription management
- Terminal provisioning
- Authentication, authorization and accounting server
- IP address management
- IP connectivity establishment to Internet and services
- Policy & QoS management server (policy decision)
- Mobility Anchor
- Roaming support to other cores

Network protocol specification in 3 stages

- ITU-T defined in its Rec. I.130 a sequential 3 stage process for the specification of the Integrated Services Digital Network (ISDN)
- It is nowadays commonly used for telecommunication network standardization.



More Information:

ETSI: Making Better Standards

http://docbox.etsi.org/MTS/MTS/10-PromotionalMaterial/MBS-20111118/protocolStandards/stagedApproach.htm

WLAN Deployments
IEEE 802.1CF ARCHITECTURE

IEEE 802.1CF: Specification of IEEE 802 access network

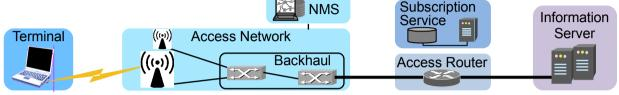
- IEEE Std 802.1CF-2019 provides an access network model for IEEE 802:
 - 'External' requirements from the service/deployment perspective



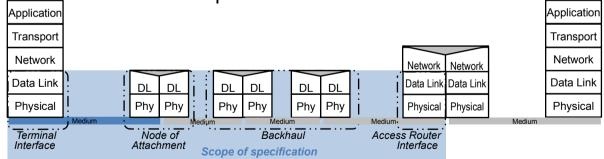
- Develop a logical/functional model for evaluation of those requirements;
- Available IEEE 802 specifications of protocols and attributes.
- A functional network specification based on an abstract network model enables evaluation and better understanding of existing IEEE 802 protocols for deployment in access networks.
- It illustrates commonalities among IEEE 802 access technologies while supporting specifics of individual technologies.
- The access network model facilities broader deployment of IEEE 802 specifications.

Network Reference Model

Core functional entities were identified from a common topology figure of an access infrastructure



• The portion of the access infrastructure in scope of IEEE 802 was defined according to the protocol layer a<u>rchite</u>cture of the data path

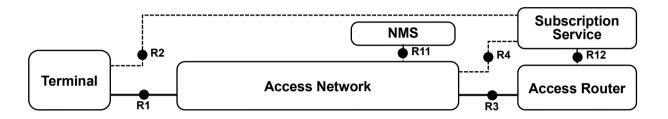


 IEEE 802 access network describes the layer 2 network between terminal and access router implemented through IEEE 802 technologies.

Self Organizing Networks SS2020 (WLAN)

Network Reference Model basics

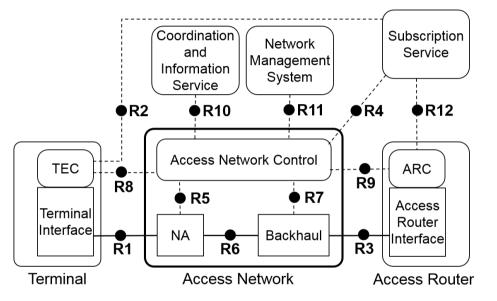
• The NRM denotes the functional entities and their relation to each others



- Functional entities represented by rounded rectangles
- Relations are shown by reference points indicating interfaces
 - Reference points are denoted through R...
 - Total of 12 reference points in the model
 - Two different kind of reference points
 - Forwarding path of Ethernet frames
 - Represented by solid lines
 - Control interfaces
 - Represented by dotted lines

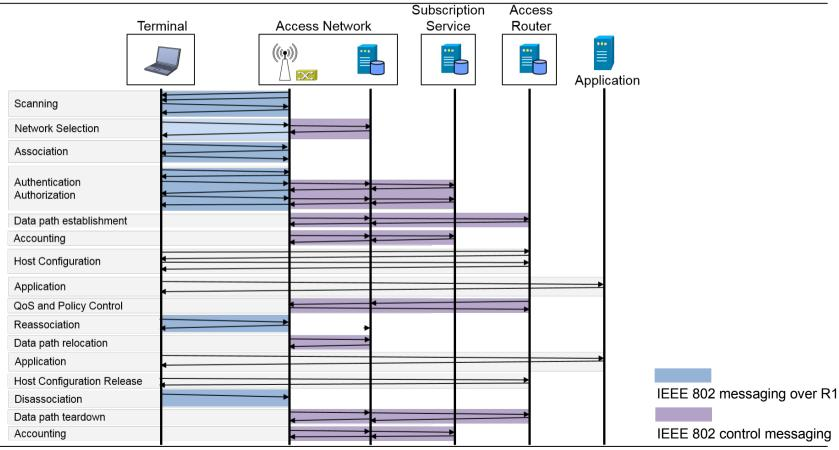
IEEE 802 Access Network Reference Model

• Comprehensive NRM shows highest level of details



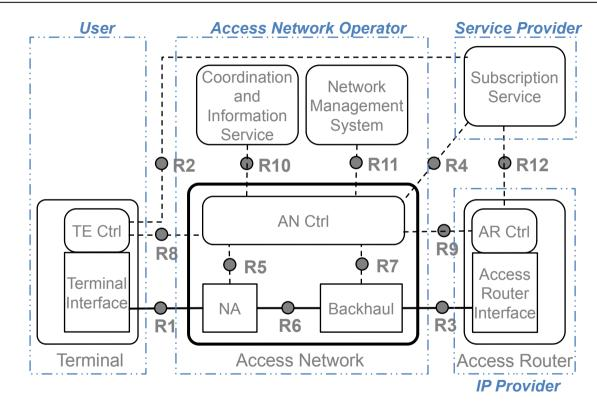
- NRM represents an abstract view on an access network
 - For the purpose to define interfaces
- Control interfaces cover only attributes related to IEEE 802
 - Protocol details on control interfaces are out of scope

The life-cycle of an IEEE 802 session



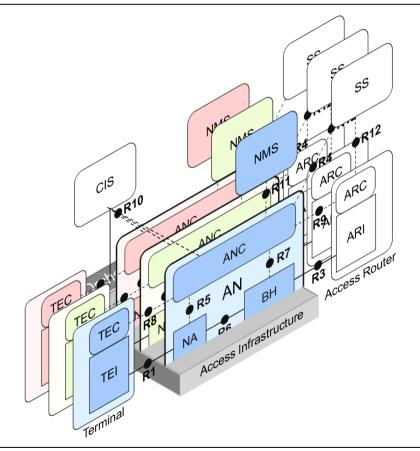
Self Organizing Networks SS2020 (WLAN)

Generic operational roles of IEEE 802 access network



Operational roles define independent security and privacy domains

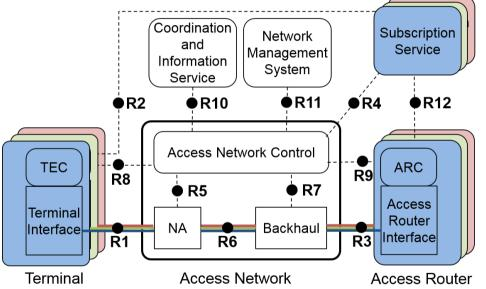
Network virtualization: Virtualized networks



- The NRM provides the foundation to specify virtualized access networks.
 - The NRM defines a single, independent instance
 - Multiple instances coordinate themselves via CIS
 - CIS is a function owned by the orchestrator of the access infrastructure
 - Each instance builds its own operational domain
- Virtualization is a common functionality of IEEE 802 access network

The lesser virtualization: Virtual Networks aka Network Slicing

- VLANs provide separate datapaths under a common control
 - Single operational domain

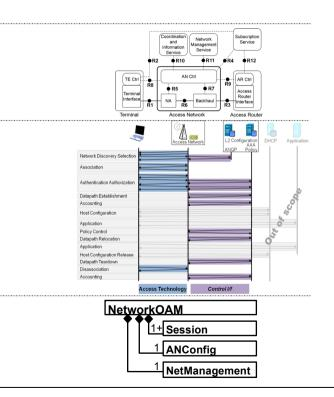


- BTW: '5G network slicing' is more like virtual networks

Service differentiation through separate datapaths

IEEE Std 802.1CF-2019 table of content

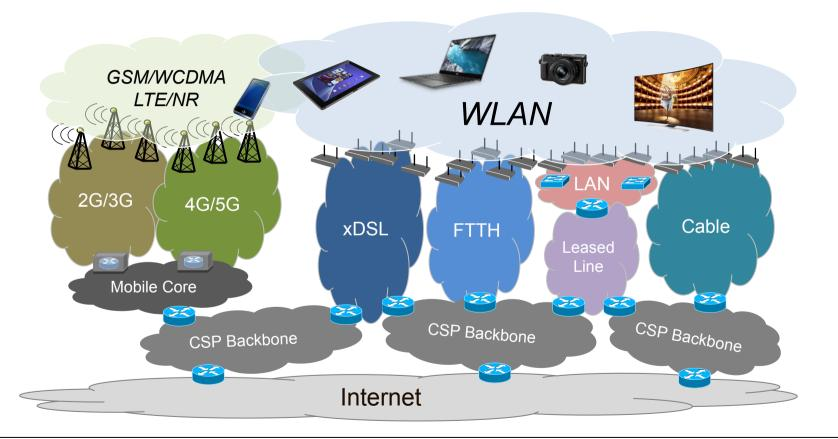
- Overview
- · References, definitions, acronyms and abbreviations
- Conformance
- Network Reference Model
 - Basic concepts and terminology
 - Overview of NRM
 - Basic, enhanced and comprehensive NRM
 - Deployment scenarios
- Functional Design and Decomposition
 - Access Network Setup
 - Network Discovery and Selection
 - Association and Disassociation
 - Authentication and Trust Establishment
 - Datapath establishment, relocation and teardown
 - Authorization, QoS and policy control
 - Monitoring and statistics
 - Fault diagnostics and maintenance
- Information model
- Annex:
 - Information model notation
 - SDN abstraction
 - Network Function Virtualization



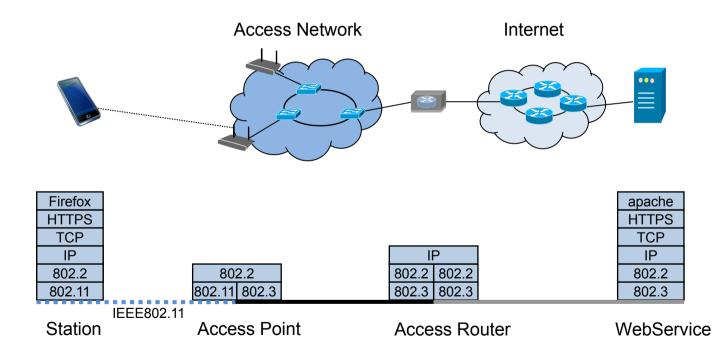
WLAN Deployments WLAN ACCESS TO THE INTERNET

Self Organizing Networks SS2020 (WLAN)

WLAN is the terminal interface for the fixed access networks



WLAN Access protocol architecture for the Internet



Questions and answers





Questions...

WLAN Deployments

- 1) What is the rough percentage of distribution of WLAN APs between residential, corporate and public?
- 2) What are the 4 components of a wireless communication network?
- 3) What are the main functions of the control and IP connectivity part of a wireless communication network?
- 4) Which control plane functions of a WLAN session setup are executed before of the host configuration?
- 5) What are the 3 stages of the 3-stage network specification method?
- 6) What is the purpose of the 802.1CF network reference model?
- 7) Which operational role belongs to the subscription service?
- 8) What is the difference between virtualized networks and virtual networks?
- 9) Which part of the link between Station and Access Router is realized by IEEE 802.11?

STANDARDIZATION ENVIRONMENT

Self Organizing Networks SS2020 (WLAN)

IEEE 802.11 and Wi-Fi Alliance



The IEEE 802.11 provides comprehensive technical specifications

Standards Framework



The Wi-Fi Alliance defines profiles for deployments and certification of products

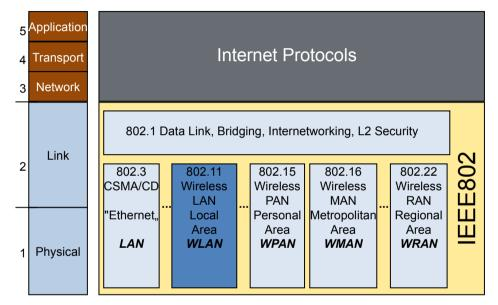
> Compatibility Conformance

Standards environment

IEEE 802.11 STANDARDIZATION

IEEE 802 LAN/MAN Standardization Committee

Wireless LAN became topic in IEEE 802 LMSC ten years after its foundation.



Specifies only Physical and Link Layer. Complete set of standards for carrying IP

- Start of IEEE Computer Society Project 802 in February 1980.
 - Later renamed to "LMSC": LAN/MAN Standardization Committee
- Initial work on "Ethernet" – With 1 to 20 Mbps!
- IEEE 802.11 started in 1990
 - -Initially aimed for cash registers!
 - -Challenging regulatory!
- Further MAC and PHY groups added, e.g. 802.15, 802.16
- Unifying themes
 - common upper interface to the Data Link Control
 - -common data framing

Standardization Process of IEEE 802

- · Process is based on Individual Membership open to everybody
- Working group defines approach to create specification
 - Usually multiple specification stages
 - Call for specific contributions
 - To be discussed at the next f2f meeting
 - Individuals submit written contributions
 - Discussion and debate at meetings
 - Conclusion by 75% vote
 - Initial working group draft
- Working Group Ballot
 - Ballot Responses:
 - "Approve" or "Disapprove"
 - Indicate required changes
 - All submitted comments have to be resolved by working group
- IEEE "Sponsor Ballot"
 - same as above, but with open group

©Max Riegel, 2020

2020-06-25

42

Membership - Historic Data 500 400 300 200 100 1998 1990 1994 2002 2006 2010 2014 2018



IEEE 802.11 Specifications

| IEEE 802.11-1997 | Wireless LAN Medium Access Control (MAC) and Physical Layer (PHY) specifications | Jul 1997 |
|------------------|--|----------|
| IEEE 802.11 | Wireless LAN Medium Access Control (MAC) and Physical Layer (PHY) Specifications | Sep 1999 |
| IEEE 802.11a | High-speed Physical Layer in the 5 GHz Band (54 Mbps in 5GHz) | Sep 1999 |
| IEEE 802.11b | Higher-Speed Physical Layer Extension in the 2.4 GHz Band (11 Mbps in 2.4 GHz) | Sep 1999 |
| IEEE 802.11c | Support of the Internal Sublayer Service to cover bridge operations with 802.11 MAC => IEEE 802.1D | Oct 1998 |
| IEEE 802.11d | Specification for operation in additional regulatory domains | Jun 2001 |
| IEEE 802.11e | Medium Access Control (MAC) Quality of Service Enhancements | Nov 2005 |
| IEEE 802.11F | Inter-Access Point Protocol => Withdrawn February 2006 | Jul 2003 |
| IEEE 802.11g | Further Higher Data Rate Extension in the 2.4 GHz Band (54 Mbps in 2.4 Ghz) | Jun 2003 |
| IEEE 802.11h | Spectrum and Transmit Power Management Extensions in the 5 GHz band in Europe | Oct 2003 |
| IEEE 802.11i | Medium Access Control (MAC) Security Enhancements | Jul 2004 |
| IEEE 802.11j | 4.9 GHz–5 GHz Operation in Japan | Oct 2004 |
| IEEE 802.11-2007 | Wireless LAN Medium Access Control (MAC) and Physical Layer (PHY) Specifications | Jun 2007 |

IEEE 802.11 Specifications, continuation

| IEEE 802.11-2007 | Wireless LAN Medium Access Control (MAC) and Physical Layer (PHY) spec | Jun 2007 |
|------------------|--|----------|
| IEEE 802.11k | Radio Resource Measurement of Wireless LANs | Jun 2008 |
| IEEE 802.11n | Enhancements for Higher Throughput (4x 150 Mbps in 2.4/5GHz) | Oct 2009 |
| IEEE 802.11p | WAVE—Wireless Access for the Vehicular Environment | Jul 2010 |
| IEEE 802.11r | Fast Basic Service Set (BSS) Transition | Jul 2008 |
| IEEE 802.11s | Mesh Networking | Sep 2011 |
| IEEE 802.11T | Wireless Performance Prediction (WPP) => <u>Cancelled</u> | |
| IEEE 802.11u | Interworking with External Networks | Feb 2011 |
| IEEE 802.11v | IEEE 802.11 Wireless Network Management | Feb 2011 |
| IEEE 802.11w | Protected Management Frames | Sep 2009 |
| IEEE 802.11y | 3650–3700 MHz Operation in USA | Nov 2008 |
| IEEE 802.11z | Extensions to Direct Link Set-up (DLS) | Oct 2010 |
| IEEE 802.11-2012 | Wireless LAN Medium Access Control (MAC) and Physical Layer (PHY) Specifications | Mar 2012 |

IEEE 802.11 Specifications, continuation

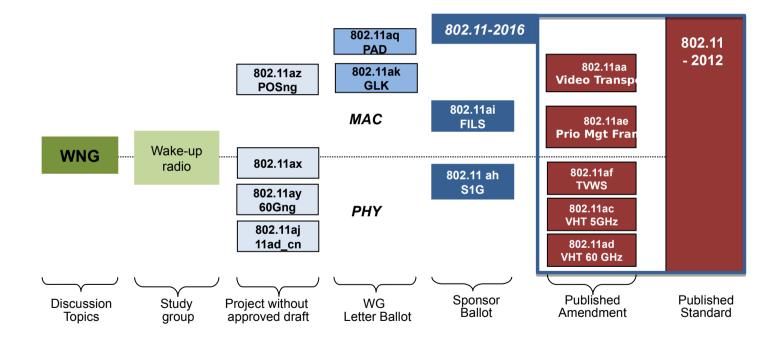
| IEEE 802.1 | 1-2012 | Wireless LAN Medium Access Control (MAC) and Physical Layer (PHY) spec | Mar 2012 |
|-------------------------|--------|--|-----------|
| IEEE 80 | 2.11aa | MAC Enhancements for Robust Audio Video Streaming | May 2012 |
| IEEE 80 | 2.11ad | Enhancements for Very High Throughput in the 60 GHz Band | Dec 2012 |
| IEEE 80 | 2.11ae | Prioritization of Management Frames | Apr 2012 |
| IEEE 80 | 2.11ac | Enhancements for Very High Throughput for Operation in Bands below 6 GHz | Dec 2013 |
| IEEE 80 | 2.11af | TV White Spaces Operation | Dec 2013 |
| IEEE 802.1 [,] | 1-2016 | Wireless LAN Medium Access Control (MAC) and Physical Layer (PHY) spec | Dec 2016 |
| IEEE 80 | 2.11ah | Sub 1 GHz license-exempt operation | Dec 2016 |
| IEEE 80 | 2.11ai | Fast Initial Link Set-up | Dec 2016 |
| IEEE 80 | 2.11aj | China Milli-Meter Wave (CMMW) | Feb 2018 |
| IEEE 80 | 2.11ak | Enhancements For Transit Links Within Bridged Networks | Jun 2018 |
| IEEE 80 | 2.11aq | Pre-Association Discovery (PAD) | Sep 2018 |
| P802.11md | 1 | Wireless LAN Medium Access Control (MAC) and Physical Layer (PHY) spec | ~ 11/2020 |

IEEE 802.11 ongoing standardization projects

| P802.11md | Wireless LAN Medium Access Control (MAC) and Physical Layer (PHY) spec | ~ 11/2020 |
|-----------|--|-----------|
| P802.11ax | High Efficiency WLAN | ~ 11/2020 |
| P802.11ay | Enhanced Throughput for Operation in License-Exempt Bands above 45 GHz | ~ 12/2020 |
| P802.11az | Next Generation Positioning | ~ 03/2021 |
| P802.11ba | Wake Up Radio (WUR) | ~ 12/2020 |
| P802.11bb | Light Communication (LC) | ~ 07/2022 |
| P802.11bc | Enhanced Broadcast Service | ~ 04/2022 |
| P802.11bd | Enhancements for Next Generation V2X | ~ 12/2021 |
| P802.11be | Extreme High Throughput | ~ 05/2024 |

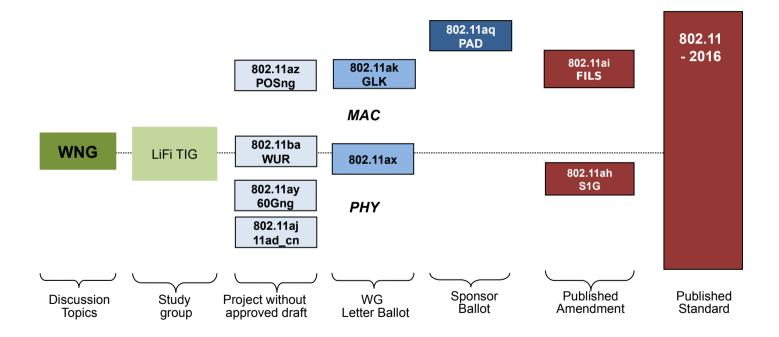
IEEE 802.11 standards evolution (from 09/2016 ...)

The working group concurrently operates in different standardization phases



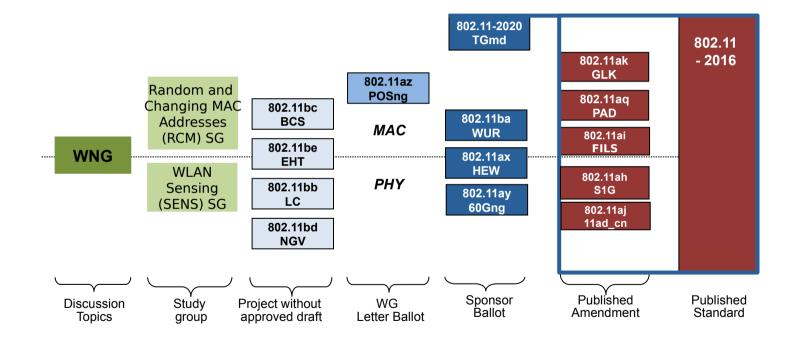
IEEE 802.11 standards evolution (.. to 03/2017)

The working group concurrently operates in different standardization phases



IEEE 802.11 standards evolution (.. to 05/2020)

The working group concurrently operates in different standardization phases



IEEE802.11 WLAN radio standards evolution

| Std | Release | Freq. (GHz) | Bandwidth (MHz) | Data rate per stream (Mbit/s) | Allowable MIMO streams | Modulation | Approximate indoor range (m) | Approximate outdoor range (m) |
|----------|---|----------------|---------------------------|--|------------------------------|----------------|------------------------------------|-------------------------------------|
| | Jun 1997 | 2.4 | 20 | 1, 2 | 1 | DSSS | 40 | 150 |
| а | Sep 1999 | 5 | 20** | 6, 9, 12, 18, 24, 36, 48, 54 | 1 | OFDM | 40 | 150 |
| b | Sep 1999 | 2.4 | 20 | 5.5, 11 | 1 | DSSS | 40 | 150 |
| g | Jun 2003 | 2.4 | 20 | 6, 9, 12, 18, 24, 36, 48, 54 | 1 | OFDM (DSSS) | 40 | 150 |
| n | Oct 2009 | 2.4 5 | 20/40 | up to 72.2/150 | 4 | OFDM | 60 40 | 200 150 |
| у | Nov 2008 | 3.7 | 5/10/20 | up to 13.5/27/54 | 1 | OFDM | - | 5 000 |
| ac | Dec 2013 | 5 | 20/40/ 80/160 | up to 87/200/433/867 | 8 | OFDM | 40 | 150 |
| ad | Oct 2012 | 60 | 2160 | up to 6 700 | 1 | SC // OFDM | line of sight | line of sight |
| af | Dec 2013 | TV WS | 1,2,4x 6/7/8 | up to 1,2,4x 26.7/26.7/35.5 | 4 | OFDM | 100 | 1000 |
| ah | Dec 2016 | < 1 | 1/2/4/8/16 | 0.15 up to 4.4/9/20/43/87 | 4 | OFDM | 100 | 1000 |
| ax | ~ 2020* | 16 | 2.5/5/10/20/ 40/80/160 | up to 15/30/63/143/287/600/1201 | 8 | OFDMA | 80 | 300 |
| ay | ~ 2020* | 60 | 14 x 2160 | N _{cb} x 8.6 // 8.3/18.2/28.1/37.9 Gbps | 8 | SC // OFDM | line of sight | line of sight |
| * Prelim | Preliminary information: specifications still in early phases of development. | | | | | | | |

* Preliminary information; specifications still in early phases of development. ** Half-clocked and quarter clocked variants available for 10 MHz and 5 MHz channel bandwidth, as used by IEEE 802.11p IEEE 802.11y-2008 is only licensed in the United States by the FCC; licensed spectrum allows for higher TX power

Standards environments

STANDARD REFERENCE

IEEE Std 802.11[™]-2016



- Can be downloaded at no charge by IEEE Get Program
 - <u>http://standards.ieee.org/getieee802/download/802.11-2016</u>
 <u>.pdf</u>
- No all the features specified in the standard are available in real Wi-Fi products
- This lecture presents behavior of real Wi-Fi products as specified by Wi-Fi Alliance in its certification programs
 - https://www.wi-fi.org/discover-wi-fi/specifications

IEEE Standard for Information technology

Part 11: Wireless LAN Medium Access Control (MAC) and Physical Layer (PHY) Specifications

- Revision of IEEE Std 802.11-2012
 - Revision of IEEE Std 802.11-2007
 - Revision of IEEE Std 802.11-1999
 - First IEEE 802.11 standard release in 1997
- Comprises initial IEEE Std 802.11-1999 together with all amendments IEEE 802.11a-1999 ... IEEE 802.11af-2013
 - *i.e.*: a, b, d, e, g, h, l, j, k, n, p, r, s, u, v, w, y, z, aa, ac, ad, ae, af

Standards environments

WI-FI ALLIANCE CERTIFICATION

The Wi-Fi Alliance

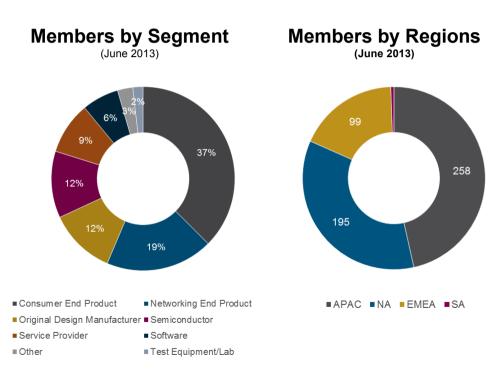


Wi-Fi CERTIFIED[™] makes it Wi-Fi.

To overcome interoperability issues experienced with early IEEE 802.11 products, the Wireless Ethernet Compatibility Alliance (WECA) was founded in 1999 with the completion of IEEE 802.11b.

'Wi-Fi' was introduced as brand-name for interoperable IEEE 802.11 WLAN.

In 2001, WECA became the **Wi-Fi Alliance**



The Wi-Fi Alliance Approach to Certification

Wi-Fi CERTIFIED products have to demonstrate that they can perform well in networks with other Wi-Fi CERTIFIED products, running common applications, in situations similar to those encountered in everyday use.

| Interoperability | Rigorous test cases are used to ensure that products from different equipment vendors can interoperate in a wide variety of configurations. |
|---------------------------|--|
| Backward Compatibility | Backward compatibility protects investments in legacy Wi-Fi products and enables users to gradually upgrade and expand their networks. |
| Innovation | Timely introduction of new certification programs as the latest technology and specifications come into the marketplace. Equipment vendor can differentiate in areas that are not covered by certification testing. |



CERTIFIED

Compatibility Certified equipment has been tested for connectivity with other certified equipment. It involves tests with multiple devices from different equipment vendors and ensures that devices purchased today will work with Wi-Fi CERTIFIED devices already owned or purchased in the future.

Conformance

The equipment conforms to specific critical elements of the IEEE802.11 standard. Conformance testing usually involves standalone analysis of individual products and establishes whether the equipment responds to inputs as expected and specified.

Performance

The equipment meets the performance levels required to meet enduser expectations in support of key applications. Performance tests verify that the product meets the minimum performance requirements for a good user experience. Specific performance tests results are not released by the Wi-Fi Alliance.

The base Wi-Fi Alliance certification programs

| Program | Description | Remarks |
|--|---|---|
| IEEE 802.11a IEEE 802.11b IEEE 802.11g | Wi-Fi products based on IEEE radio standards - 802.11a, 802.11b, 802.11g in single, dual mode (802.11b and 802.11g) or multi-band (2.4GHz and 5GHz) products. | Required by CTIA for Wi- Fi enabled handsets seeking CTIA certification |
| WPA2™ (Wi-Fi Protected Access 2) | Wi-Fi wireless network security - offer government-grade security mechanisms for personal and enterprise | |
| EAP (Extensible Authentication Protocol) | An authentication mechanism used to validate the identity of network devices (for enterprise devices) | Includes mandatory support for EAP-SIM |
| Protected Management Frames | Extends WPA2 protection to unicast and multicast management action frames | |
| Wi-Fi CERTIFIED n | Based on the IEEE 802.11n ratified standard. | Includes also Wi-Fi Multimedia (WMM) testing |
| Wi-Fi CERTIFIED ac | Based on IEEE 802.11ac | Requires devices to pass all certified n tests |

Optional certification programs

| Program | Description | Remarks |
|--------------------------------------|---|--|
| Miracast™ | Provides seamless display of content between devices, regardless of brand, without cables or a network connection. Miracast | "Wi-Fi Display Technical Specification" |
| TDLS (Tunneled Direct Link Setup) | Allows network-connected devices to create a secure, direct link to transfer data more efficiently | |
| Passpoint™ | Enables mobile devices to automatically discover and connect to Wi-Fi networks. Passpoint also automatically configures industry-standard WPA2 [™] security protections without user intervention. | "Wi-Fi Alliance Hotspot 2.0 Technical Specification" |
| Wi-Fi Direct™ | Allows Wi-Fi client devices that connect directly without use of an access point, to enable applications such as printing, content sharing, and display. | "Wi-Fi Alliance Peer-to-Peer Technical Specification" |
| Wi-Fi Protected Setup™ | Facilitates easy set-up of security features using a Personal Identification Number (PIN) or other defined methods within the Wi-Fi device. | "Wi-Fi Simple Configuration Technical Specification" |
| WMM® (Wi-Fi Multimedia™) | Support for multimedia content over Wi-Fi networks enabling Wi-Fi networks to prioritize traffic generated by different applications using Quality of Service (QoS) mechanisms. | "WMM Technical Specification" |

Further optional certification programs

| Program | Description | Remarks |
|------------------------------------|--|---|
| WMM-Power Save | Power savings for multimedia content over Wi-Fi networks - helps conserve battery life while using voice and multimedia applications by managing the time the device spends in sleep mode | |
| WMM-Admission Control | Enhanced bandwidth management tools to optimize the delivery of voice and other traffic in Wi-Fi® networks. | "WMM Technical Specification" |
| Voice-Personal | Voice over Wi-Fi - extends beyond interoperability testing to test the performance of products and help ensure that they deliver good voice quality over the Wi-Fi link | |
| Voice-Enterprise | Supports a good experience with voice applications over Wi-Fi with fast transitions between access points and providing management. | Builds on Voice- Personal certification features |
| CWG-RF | For converged handsets with both Wi-Fi and cellular technology - provides detailed information about the performance of the Wi-Fi radio, as well as about the coexistence of the cellular and Wi-Fi radios. | Mandatory for Wi-Fi enabled handsets seeking CTIA certification. |
| IBSS with Wi-Fi Protected Setup | Enables ad-hoc connections between devices to complete tasks such as file printing or sharing. Designed to ease setup of connection for devices with limited user interface. | "IBSS with Wi-Fi Protected Setup Specification" |

Documentation of a Wi-Fi CERTIFIED Product

| Viscouries Additional information about Wi-Fi Alliance certification testing programs is available at wow.with.org/certification_programs.php. Executed Additional information about Wi-Fi Alliance certification testing programs is available at wow.with.org/certification_programs.php. Executed Additional information about Wi-Fi Alliance certification testing programs is available at wow.with.org/certification_programs.php. Executed Company: company.name Tensmit (Tx) 2 a 3 Additional information about Wi-Fi Alliance certification testing programs is available at wow.with.org/certification_programs.php. Executed Company: company.name Tensmit (Tx) 2 a 3 Aceaive (Rec. Company: product_certification.programs.php. Executed Executed Model/SKUIP: mode_number/sku. Careerification testing.prosonal WMP WPA8 - Enterprise, Personal WMM Power Save WMA 2- Interprise, Personal WMM Admission Control WPA8 - Enterprise, Personal WMP Power Save WPA8 - Enterprise, Personal WMP Power Save WMA Admission Control CWG-RF Exet 202.110 EAP-TLS Createrified Preamble EAP-PAST Monter Operation in 2.4 GHz with Parti | Wi-Fi CERTIFIED™ Interoperab | ility Certificate | C | ertification ID: WFAxxxx |
|---|--|--|---|------------------------------|
| 2.4 GHz [or and] 5.0 GHz [Selectable, Concurrent]Dual-Band Company: company_name product_name Model/SKU#: product_name Model/SKU#: product_name Model/SKU#: product_category Image: transmit (Tx) 2 3 Image: transm | | interoperability testing. Additional i | nformation about Wi-Fi Alliance certi | |
| Tested Spatial Streams2.45.0Category:primary_product_categoryTransmit (Tx)23Receive (Rx)23Category:primary_product_categoryIEEE StandardSecurityMultimediaConvergenceIEEE 802.11aWPA@ - Enterprise, PersonalWMM@Voice - PersonalIEEE 802.11bWPA@ - Enterprise, PersonalWMM@Voice - EnterpriseIEEE 802.11bIEEE 802.11bWPA@ - Enterprise, PersonalWMM@IEEE 802.11gEAP TLSEAP TLSIEEE 802.11nEAP TLSEAP-TLSIEEE 802.11nEAP-TLSSpecial Features• Short Guard IntervalEAP-SIM• StreambleEAP-AKA• TX A-MPDUEAP-TLS• STBCEAP-TLS• 400 MHz operation in 2.4 GHz withEAP-TLS• 400 MHz operation in 5 GHzFAP-TLS• HT Duplicate (MCS 32)EAP-TLS• HT Duplicate (MCS 32)EAP-AKA• AVAEAP-AKA• AVAEAP-AKA• AVAEAP-AKA• HT Duplicate (MCS 32)EAP-AKA• HT Duplicate (MCS 32)EAP-AKA• HT Duplicate (MCS 32)EAP-AKA• HT Duplicate (MCS 32)• Securitation in 5 GHz• HT Duplicate | 2.4 GHz [or,and] 5.0 GHz | Company: company_name Product: product_name | | |
| Image: Normal base of the second s | Tested Spatial Streams 2.4 5.0 | | | |
| IEEE Standard Security Multimedia Convergence IEEE Standard WPA@ - Enterprise, Personal WMM@ Voice - Personal IEEE 802.11b WPA@ - Enterprise, Personal WMM@ Voice - Personal IEEE 802.11b WPA@ - Enterprise, Personal WMM@ Voice - Enterprise IEEE 802.11g EAP Type(s) WMM@ Voice - Enterprise IEEE 802.11h EAP-TLS EAP-TLS CWG.RF IEEE 802.11h EAP-TLS EAP-TVIEAP-GTC EAP-VIEAP-MSCHAPV2 PEAPV0/EAP-MSCHAPV2 PEAPV1/EAP-GTC EAP-SIM Coreenfield Preamble EAP-FAST Wi-Fi Protected Setup™ • TX A-MPDU EAP-TLS EAP-TLS • A00 MHz operation in 2.4 GHz with coexistence mechanisms EAP-TLS • 400 MHz operation in 5 GHz EAP-TLS • HT Duplicate (MCS 32) EAP-AKA EAP-AKA PEAP-VI/EAP-GTC EAP-SIM · NFC • A00 MHz operation in 5 GHz PACO/EAP-MSCHAPV2 PEAP-VI/EAP-GTC · WPSE PAP-AKA · WPSE PEAP-VI/EAP-GTC Peer-to-Peer · NFC · WPSE | | | | |
| IEEE 802.11a WDA® - Enterprise, Personal WMM® Voice - Personal IEEE 802.11b WPA® - Enterprise, Personal WMM® Voice - Personal IEEE 802.11b WPA® - Enterprise, Personal WMM® Voice - Personal IEEE 802.11d EAP Type(s) WMM® Voice - Personal IEEE 802.11b EAP Type(s) EAP-TLS WMM® Voice - Personal IEEE 802.11n EAP-TLS EAP-TLS EAP-TLS Optional 802.11n Capabilities EAP-TLS EAP-TLS EAP-SIM · Greenfield Preamble EAP-AKA EAP-AST Special Features · TX A-MPDU EAP-AST · PIN · PIN · STBC · OMMrz operation in 2.4 GHz with coexistence mechanisms · PAP-TLS/MSCHAPv2 · PBC · 40 MHz operation in 5 GHz EAP-TLS/MSCHAPv2 · NFC · HT Duplicate (MCS 32) PEAP-VIEAP-GTC · WPSE PEAP-VIEAP-GTC EAP-TLS/MSCHAPv2 · WPSE PEAP-VIEAP-GTC EAP-TLS/MSCHAPv2 · WPSE · HT Duplicate (MCS 32) PEAP-AKA · NFC | Receive (Rx) 2 3 | | | |
| IEEE 802.11b WPA2® - Enterprise, Personal WMM Power Save Voice - Enterprise IEEE 802.11d IEEE 802.11g EAP-TuS WMM Admission Control Voice - Enterprise IEEE 802.11n EAP-TUS EAP-TUS WMM Admission Control CWG-RF Optional 802.11n EAP-TUS EAP-TUS/MSCHAPv2 PEAP-V0/EAP-MSCHAPv2 FAP-TUS • Stort Guard Interval EAP-AKA EAP-AKA EAP-AKA • TXA-MPDU EAP-AKA EAP-TAS FAP-TAS • A0 MHz operation in 2.4 GHz with coexistence mechanisms EAP-TLS/MSCHAPv2 • PBC • 40 MHz operation in 5 GHz EAP-TLS • NFC • HT Duplicate (MCS 32) EAP-TAKA • NFC • HT Duplicate (MCS 32) EAP-AKA Pear-to-Peer | IEEE Standard | Security | Multimedia | Convergence |
| For more information: www.wi-fi.org/certification_programs.php | IEEE 802.11b IEEE 802.11d IEEE 802.11g IEEE 802.11h IEEE 802.11n Defining Roc 11n Capabilities • Short Guard Interval • Greenfield Preamble • TX A-MPDU • STBC • 40 MHz operation in 2.4 GHz with coexistence mechanisms • 40 MHz operation in 5 GHz • HT Duplicate (MCS 32) | WPA2® - Enterprise, Personal EAP_Type(s) EAP-ITLS/MSCHAPv2 PEAPv0/EAP-MSCHAPv2 PEAPv1/EAP-GTC EAP-SIM EAP-AKA EAP-FAST Vendor EAP Types(s) EAP-TLS EAP-TLS EAP-TLS/MSCHAPv2 PEAPv0/EAP-MSCHAPv2 PEAPv0/EAP-MSCHAPv2 PEAPv0/EAP-GTC EAP-SIM EAP-AKA EAP-FAST | WMM Power Save WMM Admission Control Special Features Wi-Fi Protected Setup™ • PIN • PIN • PBC • NFC • WPSE Peer-to-Peer | Voice – Enterprise CWG-RF |

Self Organizing Networks SS2020 (WLAN)

Generational Wi-Fi

- Up to now Wi-Fi radio technologies were identified through the project acronym of the related IEEE 802.11 standardization project.
 - 802.11a, 802.11b, 802.11g, 802.11n, 802.11ac
- It led to ambiguous communication and slow adoption of new Wi-Fi radio technologies through the market.



- Aligned to the much better perceived notation of radio technologies in the cellular market, Wi-Fi Alliance moved forward and introduced a similar notation for Wi-Fi radio technologies.
 - E.g. cellular communications: 1G -> 2G -> 3G -> 4G -> 5G
- The next Wi-Fi radio technology based on IEEE 802.11ax will be denoted 'Wi-Fi 6'.
 - Wi-Fi certified products are identified through 'Wi-Fi CERTIFIED™ 6'

Visualization of Wi-Fi generations

• Identification and visualization of various Wi-Fi radio technologies:

| If the most advanced technology a device supports is | Then it shall be identified as generation |
|---|--|
| 802.11ax | Wi-Fi 6 |
| 802.11ac | Wi-Fi 5 |
| 802.11n | Wi-Fi 4 |





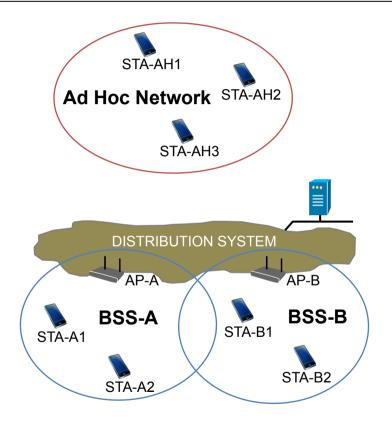
- A simple and clear identification allows the user to distinct the radio technology supported by the equipment and used for a connection.
 - The main intention is the faster market adoption of new Wi-Fi technologies by creating more evident demand of users and operators.

WLAN IEEE 802.11 WLAN SYSTEM ARCHITECTURE

Self Organizing Networks SS2020 (WLAN)

IEEE802.11 Configurations

- Independent
 - one "Basic Service Set", BSS
 - "Ad Hoc" network
 - direct communication
 - limited coverage area
- Infrastructure
 - Access Points and Stations
 - Distribution System interconnects Multiple Cells via Access Points to form a single Network.
 - extends wireless coverage area



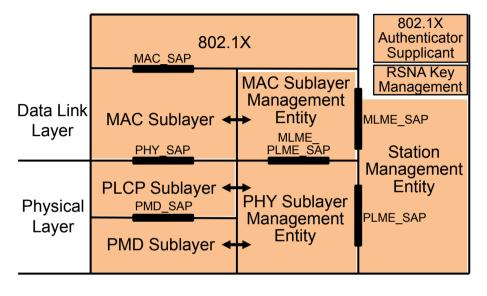
IEEE802.11 Architecture overview

- One common MAC supporting multiple PHYs
- Two configurations
 - "Independent" (ad hoc) and "Infrastructure"
- · CSMA/CA (collision avoidance) with optional "point coordination"
- Connectionless Service
 - Transfer data on a shared medium without reservation
 - data comes in bursts
 - user waits for response, so transmit at highest speed possible
 - is the same service as used by Internet
- Robust against noise and interference (ACK)
- Hidden Node Problem (RTS/CTS)
- Mobility (Hand-over mechanism)
- Security (WPA2, WPA3)
- Power savings (Sleep intervals)

IEEE802.11 Protocol architecture

802.1X

- Port Access Entity
- Authenticator/Supplicant
- RSNA Key Management
- Generation of Pair-wise and Group Keys
- Station Management Entity (SME)
- interacts with both MAC and PHY Management
- MAC Sublayer Management Entity (MLME)
- synchronization
- power management
- scanning
- authentication
- association
- MAC configuration and monitoring
- MAC Sublayer
 - basic access mechanism
 - fragmentation
 - encryption
- PHY Sublayer Management Entity (PLME)
- channel tuning
- PHY configuration and monitoring
- Physical Sublayer Convergence Protocol (PLCP)
- PHY-specific, supports common PHY SAP
- provides Clear Channel Assessment signal (carrier sense)
- Physical Medium Dependent Sublayer (PMD)
 - modulation and encoding



Questions and answers





Standards Environment

- 1) What part of a Wi-Fi access network is specified by IEEE 802.11?
- 2) What is the purpose of the Wi-Fi Alliance?
- 3) To which standardization organization belongs IEEE 802.11?
- 4) Which IEEE 802.11 standards and amendments are comprised in IEEE 802.11-2016
- 5) What layers of the ISO-OSI model are covered by IEEE 802.11?
- 6) What aspects are covered through the Wi-Fi Alliance certification process?
- 7) Which Wi-Fi Alliance certification program addresses direct connectivity between Wi-Fi clients without the use of an access point?
- 8) What does 'WMM' stand for?

WLAN System Architecture

- 9) What are the two IEEE 802.11 Configurations?
- 10)What function provides the Distribution System of the Infrastructure configuration?
- 11) Which sublayer provides the convergence protocol between the PMD Sublayer and the MAC sublayer in the protocol architecture?

IEEE 802.11 SECURITY

Topics covered in this section

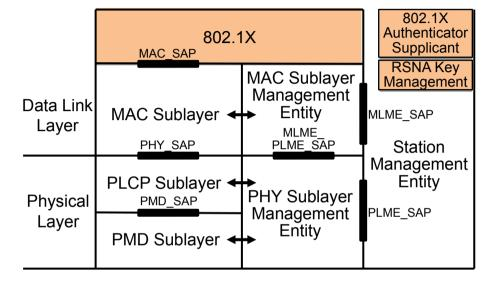
- IEEE 802.11 Security
 - Security evolution
 - Robust security network
 - Configuration
 - PSK/SAE Authentication
 - IEEE 802.1X Authentication
 - Key management
 - Data protection
 - Summary
 - Protected management frames,
 - Fast transition

IEEE802.11 Protocol architecture

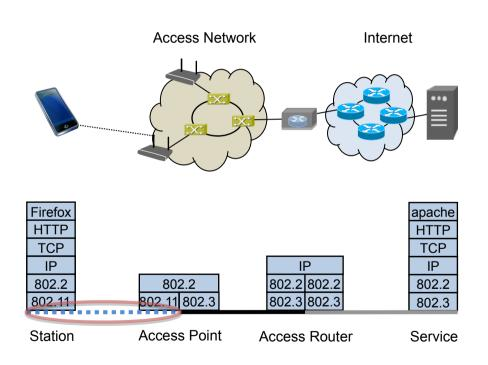
• 802.1X

- Port Access Entity
- Authenticator/Supplicant
- RSNA Key Management
 - Generation of Pair-wise and Group Keys
- Station Management Entity (SME)

 interacts with both MAC and PHY Management
- MAC Sublayer Management Entity (MLME)
 - synchronization
 - power management
 - scanning
 - authentication
 - association
 - MAC configuration and monitoring
- MAC Sublayer
 - basic access mechanism
 - fragmentation
 - encryption
- PHY Sublayer Management Entity (PLME)
 - channel tuning
 - PHY configuration and monitoring
- Physical Sublayer Convergence Protocol (PLCP)
 - PHY-specific, supports common PHY SAP
 - provides Clear Channel Assessment signal (carrier sense)
- Physical Medium Dependent Sublayer (PMD)
 - modulation and encoding



Wireless LAN IEEE802.11 Security



- Wireless portion of the network is open to sniffing and injection
- IEEE 802.11 security addresses authentication, confidentiality and replay protection.
 - Various authentication methods supported.
- Ciphering works on both unicast and multicast messages

IEEE 802.11 Security Establishment

| STA | IEEE 802.11 Beacons | P |
|-----|--|---|
| | IEEE 802.11 Probe Request | |
| | IEEE 802.11 Probe Response IEEE 802.11 GAS Initial Request (ANQP) | |
| | IEEE 802.11 GAS Initial Response (ANQP) IEEE 802.11 Open System Authentication Req. | |
| • | IEEE 802.11 Open System Authentication Resp. IEEE 802.11 Association Request | |
| 4 | IEEE 802.11 Association Response | |
| | EAP Authentication | |
| | Key Establishment | |
| | Secure Data Transfer | |

- Scanning
 - Beacon
 - Probe Request/Response
- Network Selection
 - GAS (ANQP Request/Response)
- Authentication
 - Open System Authentication
- Association
 - Association Request/Response
- Authentication/Authorization
 - IEEE 802.1X EAPoL follows association message exchange
 - Starts with controlled port blocked and uncontrolled port used for exchange of authentication messages
 - EAP protocol carries authentication method
 - Authorization comprises configuration of data path and master key delivery to AP
- Key establishment
 - Four-way handshake for pair-wise keys
 - Additional groups keys for broadcasts
- Secure data transfer
 - Secure data transfer over controlled port starts once encryption keys are established

SECURITY EVOLUTION


History of IEEE 802.11 Security

- Initial goal of P802.11 security was to provide "Wired Equivalent Privacy"
 - Usable worldwide as there was strict export regulation at that time for any 'strong' security with more than 40bits keys
- IEEE 802.11-1997 provided shared key authentication based on WEP privacy mechanism
 - RC4 algorithm with 40 bit secret key
- WEP was completely insufficient
 - WEP unsecure at any key length
 - No user authentication
 - No mutual authentication
 - Missing key management protocol
- IEEE 802.11i-2004 fixed weak security by "Robust Security Network" (RSN)
 - Transitional solution w/ TKIP for fixing bugs in existing hardware
 - Conclusive solution w/ CCMP (AES) for new hardware
 - Also known by WFA terms WPA (TKIP) and WPA2 (CCMP)
- WPA2 supported by all Wi-Fi hardware since about 2005

Wi-Fi Security Algorithms

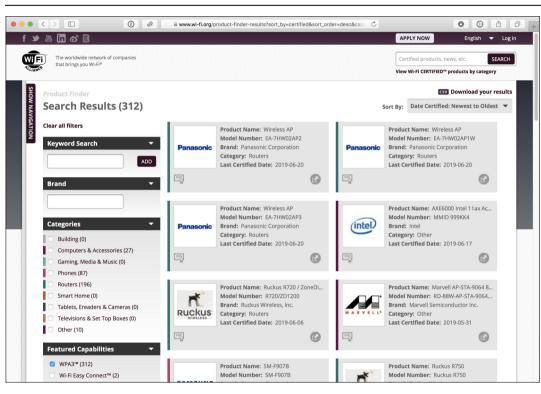
| Security Feature | Manual WEP | Dynamic WEP | TKIP (RSN) | CCMP (RSN) |
|------------------------------|---|---------------------------------|--|--|
| Core cryptographic algorithm | RC4 | RC4 | RC4 | AES |
| Key sizes | 40bit or 104bit (encryption) | 40bit or 104bit (encryption) | 128bit (encryption) 64bit (integrity protection) | 128bit (encryption and integrity protection) |
| Per-packet key | Created through concatenation of WEP key and 24bit IV | Derived from EAP authentication | Created through TKIP mixing function | Not needed; temporal key is sufficiently secure |
| Integrity protection | Enciphered CRC-32 | Enciphered CRC-32 | Michael message integrity check (MIC) with countermeasures | ССМ |
| Header protection | None | None | Src and Dest addresses protected by MIC | Src and Dest addresses protected by CCM |
| Replay protection | None | None | Enforce IV sequencing | Enforce IV sequencing |
| Authentication | Open system or shared key | EAP method with IEEE 802.1X | PSK or EAP method with IEEE 802.1X | PSK or EAP method with IEEE 802.1X |
| Key distribution | Manual | IEEE 802.1X | manual or IEEE 802.1X | manual or IEEE 802.1X |

IEEE 802.11, WPA, WPA2 and WPA3



- WPA (Wi-Fi Protected Access) has been legacy stop-gap solution to address WEP issues (~ 2003 !)
 - WPA could be realized as firmware upgrade to existing products
- WPA2 covers full IEEE 802.11i amendment
- WPA w/ TKIP now depreciated
 - Selecting WPA limits maximum speed to 54 Mbps
 - 11n, 11ac mandate WPA2 AES encryption
- WPA3 replaces direct derivation from PSK through SAE key generation and provides more secure cypher modes for Enterprise deployments
 - Support of Protected Management Frames is mandatory for WPA3 certification.

WPA3 product support



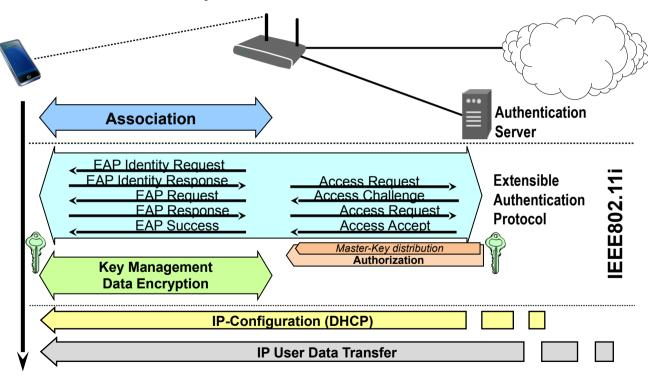
• <u>https://www.wi-fi.org/product-finder-results?sort_by=certified&sort_order=desc</u> provides overview of WPA3 certified products.

Self Organizing Networks SS2020 (WLAN)

ROBUST SECURITY NETWORK

IEEE 802.11 Robust Security Network (RSN)

RSN was introduced by IEEE 802.11i-2004



Robust Security Network Components

- Establishes Robust Security Network Associations (RSNAs)
- Comprises:
 - Configuration
 - IEEE 802.1X authentication
 - Key distribution by RADIUS
 - Key management
 - Data protection
 - CCMP (CTR/CBC-MAC Protocol)
 - Counter mode/Cipher Block Chaining Message Authentication Code of AES
 - Achieves both confidentiality and integrity
- Amendment to RSN
 - Protected Management Frames

RSNA establishment

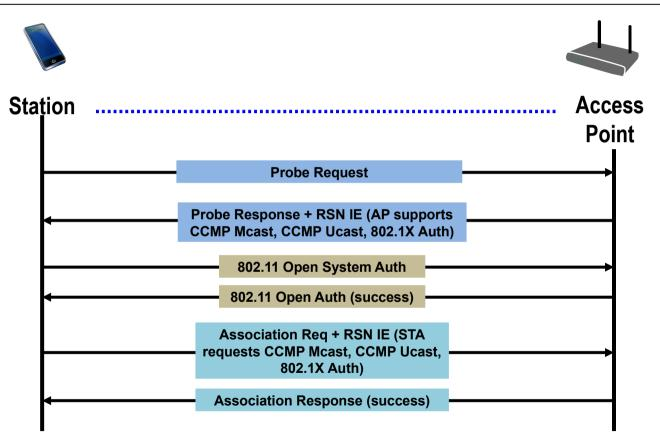
| WPA2/3-Personal | WPA2/3-Enterprise | | | | |
|---|---|--|--|--|--|
| RSN Capability identification from Beacon or Probe Response frames | | | | | |
| Open System authentication. | | | | | |
| Cipher suite negotiation during the association process | | | | | |
| Case of STA and AP supporting | | | | | |
| PSK/SAE | 802.1X Authentication | | | | |
| Derive Pairwise Master Key from Pre-Shared Key | IEEE Std 802.1X-2004 Authentication Derive Pairwise Master Key | | | | |
| Establish temporal keys by executing 4-way key management algorithm for pairwise keys and group key management for broadcast keys | | | | | |
| Protect the data link by operation of ciphering and message authentication with keys generated above. | | | | | |
| If Protected Management Frame (PMF) is enabled, the temporal keys and pairwise cipher suite is used for protection of individually addressed robust management frames | | | | | |

Robust Security Network

Configuration

- Security requires networks with "right" characteristics
- AP advertises capabilities in Beacon, Probe Response
 - SSID in Beacon, Probe provides hint for right authentication credentials
 - RSN Information Element advertises all enabled authentication suites, all enabled unicast cipher suites and multicast cipher suites
- At the end of discovery STA knows
 - SSID of the network
 - Authentication and cipher suites of the network
 - The preferred choice of authentication and cipher suites
- STA selects authentication suite and unicast cipher suite in Association Request
 - STA and AP have an established Ethernet link
 - STA and AP are ready to authenticate by 802.1X

Configuration process

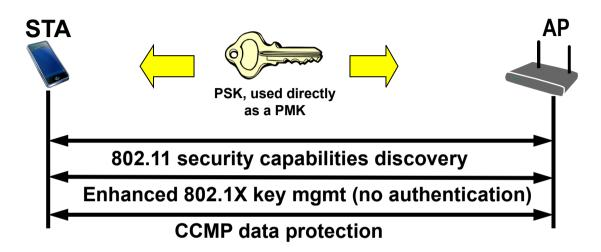


Robust Security Network

PSK/SAE AUTHENTICATION (WPA2/3-PERSONAL)

Self Organizing Networks SS2020 (WLAN)

PSK Authentication



- Password-to-Key Mapping
 - Uses PKCS #5 v2.0 PBKDF2 (RFC2898; Public Key Cryptography Specification #5 v2.0, Password Based Key Derivation Function #2), to generate a 256-bit PSK from an ASCII password
 - Quality of PSK depends on quality of ASCII password!
- Reason to provide PSK-Mode:
 - Home users might configure passwords, but will never configure keys

WPA3-Personal deploys SAE for key generation

- Replacement of PSK through Simultaneous Authentication of Equals (SAE)
 - SAE is available in IEEE 802.11 through IEEE 802.11s amendment for authentication and encryption among mesh partners.
 - Resistant to offline dictionary attacks to determine the network password
 - Requires repeated active attacks for each guess of the password
 - Provides forward secrecy
 - Even if the password is compromised at some point in the future, data sent prior to the compromise is protected
 - Retains the ease-of-use and system maintenance associated with WPA2-Personal
- WPA3-Personal Transition Mode allows for gradual migration while maintaining interoperability with WPA2-Personal devices

Simultaneous Authentication of Equals



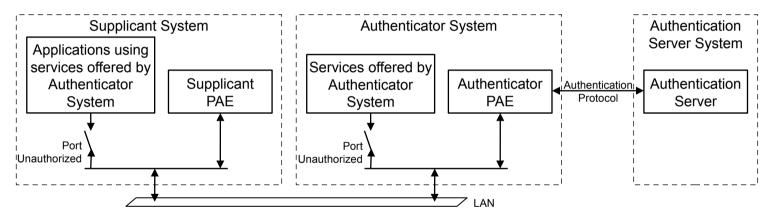
- SAE is based on a Dragonfly handshake as defined in RFC 7664
- Authenticates two peers using only a password, resulting in a shared secret between the two peers that can subsequently be used for secret communication.
- The SAE handshake negotiates a fresh Pairwise Master Key (PMK) per client, which is then used in a traditional Wi
 Fi four-way handshake to generate session keys.
- It provides a secure alternative to using certificates or when a centralized authority is not available.
- Neither the PMK nor the password credential used in the SAE exchange can be obtained by a passive attack, active attack, or offline dictionary attack.

Robust Security Network

802.1X AUTHENTICATION (WPA2/3-ENTERPRISE)

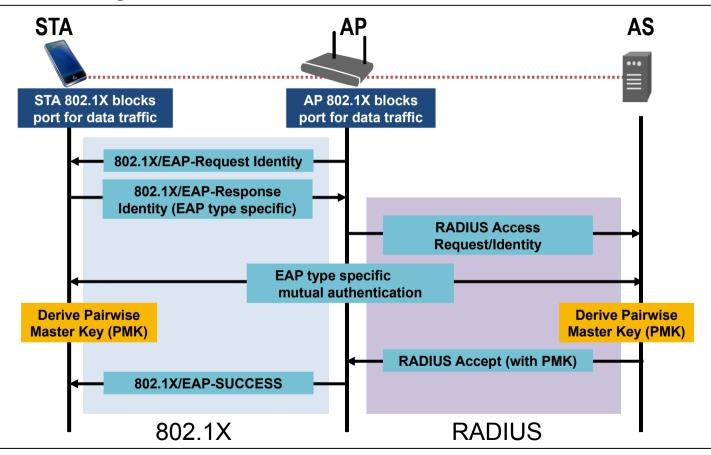
IEEE 802.1X aka EAPoL (EAP over LAN)

- Inherits EAP architecture (RFC 3748, RFC 5247)
 - "Authenticator" located in AP, "Supplicant" located in STA
 - Transport for EAP messages over IEEE 802 LANs



- Deploys Port Authentication Entity (PAE) with uncontrolled port and controlled port.
- IEEE 802.1X/EAP provides no cryptographic protections
 - No defense against forged EAP-Success, relies on EAP method to detect all attacks
 - "Mutual" authentication and binding must be inherited from EAP method

802.1X Message flow



802.1X Authentication

- Establishment of a mutually authenticated session key between Authentication Server (AS) and STA
 - Session \Rightarrow key is fresh
 - Mutually authenticated \Rightarrow bound only to AS and STA
- Authentication method defends against eavesdropping, man-in-the-middle attacks, forgeries, replay, dictionary attacks against either party
- At the end of authentication:
 - The AS and STA have established a session bound to a mutually authenticated Master Key
 - Delivered by EAP method
 - AS has forwarded PMK to the AP
- Identity protection not a goal
 - MAC addresses are not hidden
 - However, identities can protected by random MAC addresses and tunneled EAP methods

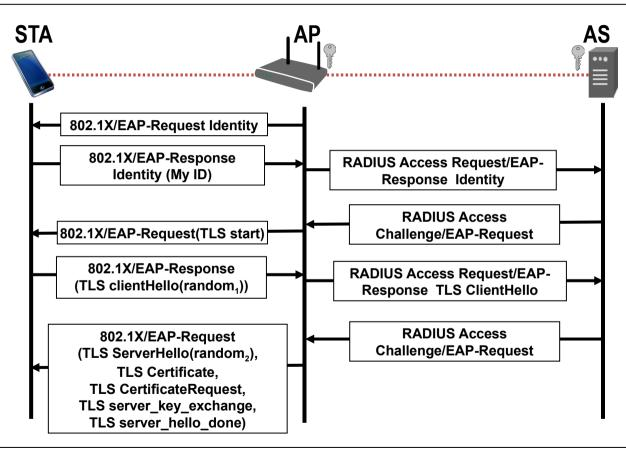
EAP Menthods, e.g. EAP-TLS

• EAP-TLS is not part of 802.11i;

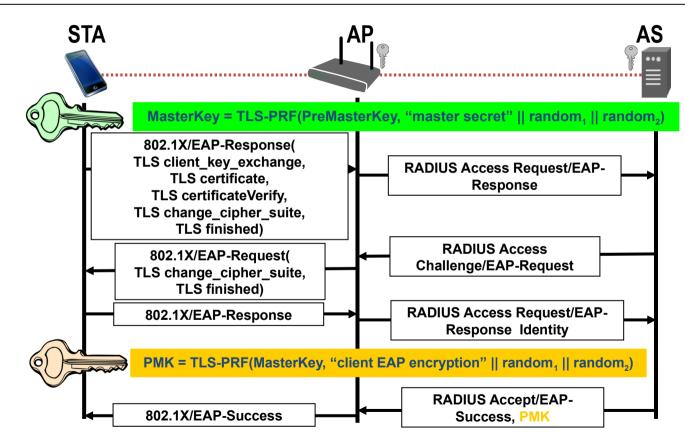
- neither is any other specific authentication method

- But EAP-TLS is the initial solution of an EAP method for IEEE 802.11
 - Can meet all IEEE 802.11 requirements
 - Other widely deployed methods do not
- EAP-TLS = TLS Handshake over EAP
 - EAP-TLS defined by RFC 5216, TLS defined by RFC 2246
 - Must have the capability to verify the identity of the peer
 - Requires deployment of public key infrastructure
 - Mutual authentication requires X.509 certificates for both, STA and Authentication Server

802.1X Authentication with EAP-TLS (1)



802.1X Authentication with EAP-TLS (2)

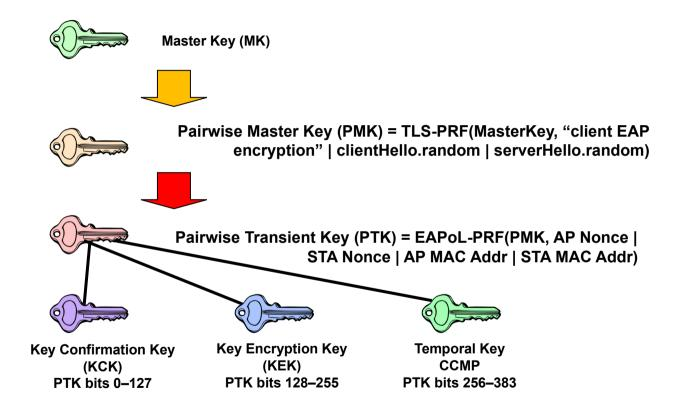


Robust Security Network

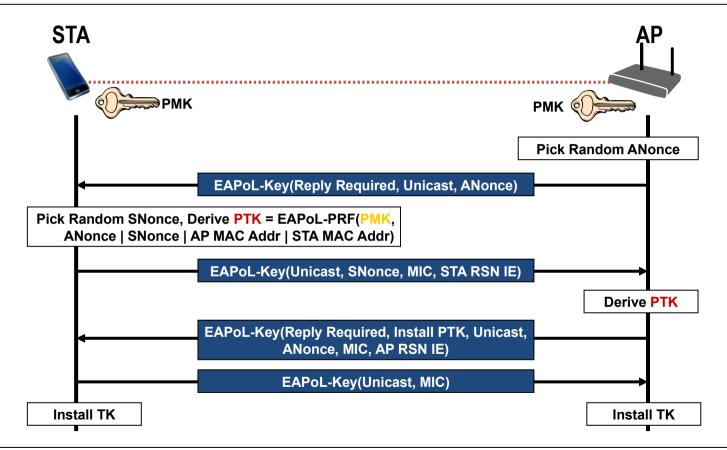
Key Management

- Redesigned by P802.11i to fix original 802.1X key management
 - Derive a Pairwise Master Key (PMK)
 - AP and STA use PMK to derive Pairwise Transient Key (PTK)
 - Use PTK to protect the link
- Limitations:
 - No explicit binding to earlier association, authentication
 - Keys are only as good as back-end allows
- 4-Way Handshake
 - Establishes a fresh pairwise key bound to STA and AP for this session
 - Proves liveness of peers
 - Demonstrates there is no man-in-the-middle between PTK holders if there was no man-in-the-middle holding the PMK
 - Synchronizes pairwise key use
- Group Key Handshake provisions group key to all STAs

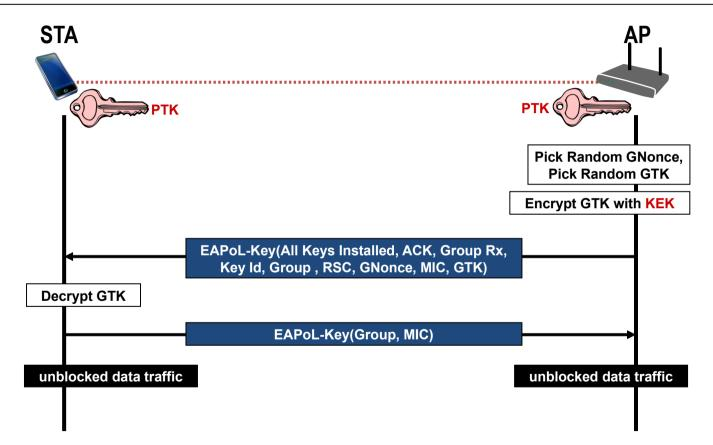
Pairwise Key Hierarchy



4-Way Handshake to create Temporal Key



Group Key Handshake



Robust Security Network **DATA PROTECTION**

Data Protection Requirements

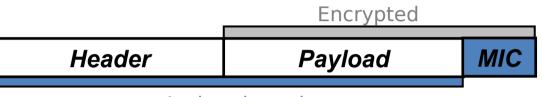
- Never send or receive unprotected packets
- Authenticate message origin

 Forgeries prevention
- Sequence packets
 - Replay detection
- Avoid rekeying
 - 48 bit packet sequence number
- Protect source and destination addresses
- Use strong cryptography
 - For both, confidentiality and integrity

- Counter mode with Cipher-block chaining Message authentication code (CCM)
 - A symmetric key block cipher mode providing confidentiality using counter mode (CTR) and data origin authenticity using cipher-block chaining message authentication code (CBC-MAC).
 - See IETF RFC 3610
 - Assumes 128 bit block cipher IEEE 802.11i uses AES
 - AES realized in hardware
- CCM Properties
 - CCM provides authenticity and privacy
 - CCM is packet oriented
 - CCM can leave any number of initial blocks of the plaintext unencrypted

CCMP (CTR with CBC-MAC Protocol)

- CCMP makes use of CCM to
 - Encrypt packet data payload
 - Protect packet selected header fields from modification



Authenticated

- CBC-MAC used to compute a MIC on the plaintext header, length of the plaintext header, and the payload
- CTR mode used to encrypt the payload and the MIC
- Same 128-bit Temporal Key at both AP and STA – Fresh key configured by 802.1X
- Mandatory to implement in all Wi-Fi equipment
- Especially designed for IEEE 802.11i

WPA3-Enterprise

- Introduces an enhanced 192-bit security mode
- Replaces 128-bit CCMP through 256-bit GCMP (Galois/Counter Mode Protocol)
 - GCMP was introduced to IEEE 802.11 through IEEE 802.11ad (WigGig)
 - 256-bit GCMP was used instead of 192-bit GCMP due to broader adoption
- In addition:
 - More secure key derivation and key confirmation through 384-bit Hashed Message Authentication Mode (HMAC) with Secure Hash Algorithm (HMAC-SHA384)
 - More secure key establishment and authentication through Elliptic Curve Diffie-Hellman (ECDH) exchange and Elliptic Curve Digital Signature Algorithm (ECDSA) using a 384-bit elliptic curve
 - Used security algorithms are known as 'Suite B'
- Mandatory support of Protected Management Frames required
- No need for transition mode, but considerations given for interoperability between WPA2-Enterprise and WPA3-Enterprise

Robust Security Network

Purpose of each phase

- Security negotiation
 - Determine promising parties with whom to communicate
 - AP advertises network security capabilities to STAs
- Authentication based on 802.1X
 - Centralize network admission policy decisions at the AS
 - STA determines whether it does indeed want to communicate
 - Mutually authenticate STA and AS
 - Generate Master Key as a side effect of authentication
 - Use master key to generate session keys = authorization token
- RADIUS-based key distribution
 - AS moves (not copies) session key (PMK) to STA's AP
- Key management by 802.1X
 - Bind PMK to STA and AP
 - Confirm both AP and STA possess PMK
 - Generate fresh operational key (PTK)
 - Prove each peer is live and synchronize PTK use
- Data Protection
 - Encrypt data by CTR (AES)
 - Authenticate data by CBC-MAC (AES)

PROTECTED MANAGEMENT FRAMES

Protected Management Frames (PMF)

- Management frames are used to initiate and tear down sessions
 - E.g.: authentication, de-authentication, association, dissociation, beacon, probe
- Management frames must be transmitted as open
 - To be heard and understood by all clients
- Protection necessary to avoid attacks through forgery
- IEEE 802.11w-2009 provides Protected Management Frames (PMF) service to
 - Disassociation,
 - De-authentication, and
 - Robust Action Frames (IEEE 802.11-2016 Table 9-47).
 - I.e: Spectrum management, QoS, DLS, Block Ack, Radio measurement, Fast BSS Transition, SA Query, WNM, Mesh, Multihop, Vendor specific protected

PMF components and operation

- Broadcast/Multicast Integrity Protocol
 - Adds a MIC calculated based on the shared IGTK key
- Integrity Group Temporal Key (IGTK)
 - Random value, assigned by the broadcast/multicast source STA/AP
 - Protection of its group addressed MAC management protocol data units (MMPDUs)
- Key Distribution:
 - With PMF the AP includes the encrypted GTK and IGTK values in the EAPOL-Key frame
 - Message 3 of 4-way handshake.
 - For later changes of the GTK, AP sends the new GTK and IGTK to the client using the Group Key Handshake.
- Operation
 - Client protection is added by the AP adding cryptographic protection to de-authentication and dissociation frames
 - Infrastructure protection is added by adding a Security Association (SA) tear down protection mechanism.

FAST TRANSITION

Fast BSS Transition

- Fast BSS transition reduces the interruption period between a STA and the DS during BSS transition.
- IEEE 802.11r-2008 supports fast BSS transitions between Aps
 - Key negotiation in IEEE 802.11i requires key renegotiation on every handoff
 - Time consuming process, as shown before for EAP-TLS authentication
 - Redefined the security key negotiation protocol by allowing both the negotiation and user data transmissions to occur in parallel.
- Solution: caching in the wireless network part of the key derived from the server
 - Reasonable number of future connections based on the cached key.
- FT protocols are part of the re-association service
 - Only apply to STA transitions between APs within the same mobility domain within the same ESS.

FT protocol overview

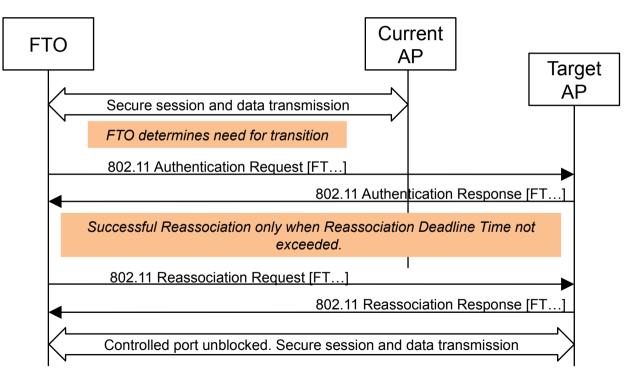
- Protocol initiated during the initial association of FT Originator (FTO) and AP.
 - Initial exchange: FT initial mobility domain association
 - Subsequent re-associations to APs within the same mobility domain may make use of the FT protocols.
- Two FT protocols are defined:
 - FT Protocol when no resource request prior to its transition.
 - FT Resource Request Protocol when a FTO has to request a resource prior to transition.
- Two FT methods:
 - Over-the-Air
 - Over-the-DS Between current AP an

Between current AP and target AP communication is encapsulated as described in IEEE 802.11-2016: 13.10.3.

• APs advertise both, capabilities and policies for the support of the FT protocols and methods.

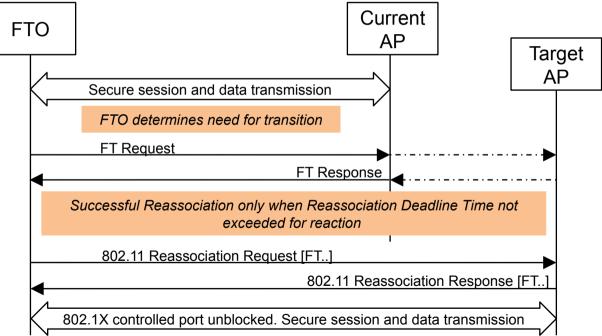
Over-the-air Fast Transition

- The FTO communicates directly with the target AP
 - Use of IEEE 802.11 authentication frame with the FT authentication algorithm.



Over-the-DS Fast Transition

- The FTO communicates with the target AP via the current AP.
 - The communication between the FTO and the target AP is carried in FT Action frames between the FTO and the current AP.



Questions and answers





Questions...

Security

- 1) What are the initial MAC management message exchanges before the EAP authentication exchange?
- 2) What does RSN mean?
- 3) What is the purpose of IEEE 802.1X?
- 4) What were the deficiencies of WEP aside of missing user authentication and mutual authentication?
- 5) Which IEEE 802.11 amendment fixed the bugs of WEP?
- 6) Which cryptographic methods are used by RSN of IEEE 802.11i?
- 7) What kind of authentication is supported by IEEE 802.11i?
- 8) Which name is used by Wi-Fi Alliance to denote the certification of IEEE 802.11i security based on AES encryption?
- 9) What is the difference between WPA2-Enterprise and WPA2-Personal?
- 10) Which authentication protocol is used in the Robust Security Network?
- 11) What is the outcome of the configuration phase in the Robust Security Network?
- 12)What are the peer entities of the EAP protocol in IEEE 802.11i?
- 13) How is the master key transferred from the AAA server to the AP?

Security, cont.

14)Which peer entities create the PMK used for the user data encryption in WPA2-Enterprise?

15)Where is the supplicant located used in WPA2-Enterprise?

16)What is the function of the PAE in IEEE 802.1X?

17)What kind of credentials are used in EAP-TLS to identify the peers?

18) Why was the PSK method introduced in WPA?

19)Which key is used for input to the 4-way handshake in RSN?

20)What is the purpose of the group key in IEEE 802.11?

21) Which default key length is used in RSN for AES?

22)Why is it important that CCMP protects but does not encrypt the header part of a WLAN frame?

23) What is the purpose of Protected Management Frames?

24)What is the purpose of Fast BSS Transition?

25) How can the Fast Transition Originator communicate with the Target AP?

Anything left for today?



See you again next week:-).